

18 - 40 GHz Dual Polar Wideband Horn Antenna fitted with K type Connectors and a Radome

Catalogue number QWH-DL-18-40-K-SG-R

Q-par reference QMS-00254

Contents Summary

Typical Antenna Gain / Factor Typical Beamwidth / Patterns VSWR

Isolation - between connectors



Typical photograph. Finish according to customer specifications.

PDM 16-Feb-18 4274

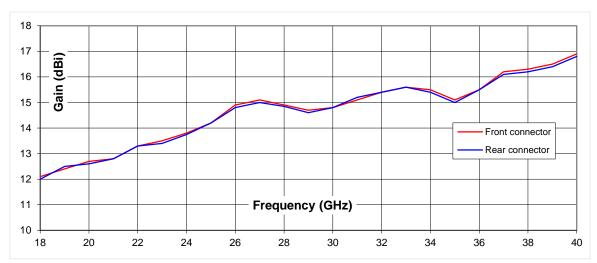


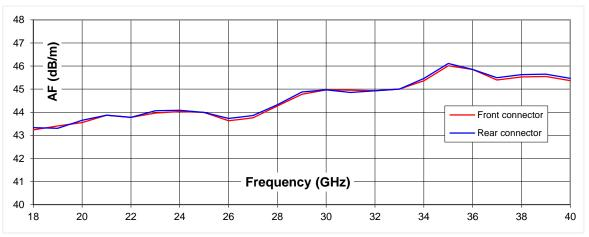
Typical Specification

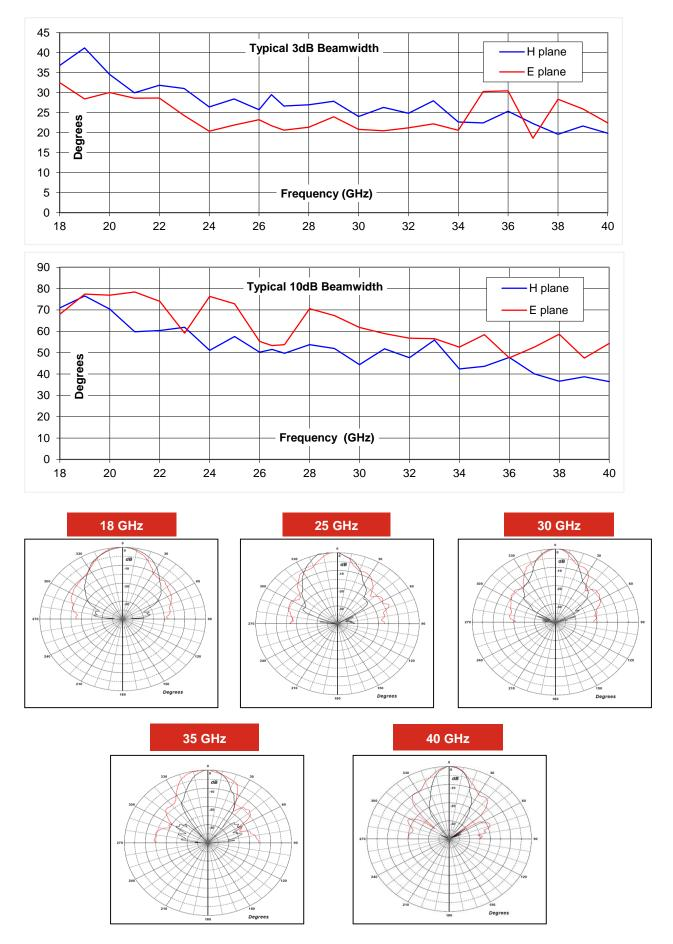
Frequency	18 to 40 GHz
Connector type	K type jack (2.9 mm)
Power Handling	20 Watt c.w.
VSWR	Typically < 2.5:1. 3.2:1 maximum.
Isolation	Typically > 25 dB between connectors. 20 dB minimum.
Gain	12 to 16.9 dBi
Antenna Factor	43.2 to 46.0 dB/m
3dB Beamwidth	19 to 41 degrees
Weight	270 g
Maximum size	47 mm x 47 mm external aperture, 68 mm long
Mounting	4 holes tapped M4 on 30 mm pitch circle diameter
Construction	Aluminium and engineering plastics. Painted.

Typical Antenna Gain / Factor

This is calculated by reference to standard gain horn antennas, and cross checked with reference to the antenna beamwidth, with an estimated error of +/- 0.8dB.







Red trace = E plane; black trace = H plane.